

SUMMARY

- Geological folds are inherently three-dimensional structures, which therefore also grow in three dimensions.
- Three-dimensional buckle folding is modeled using a finiteelement code for simulating the deformation of Newtonian media.
- The higher-viscous layer exhibits an initial point perturbation.
- Compression in one direction leads to a mechanical folding instability that grows from the perturbation in all three dimensions.
 Fold growth rates in all three dimensions are calculated and compared.

SNAPSHOTS

0

s=4.89% appearance of 1st sequential folds Figure 3: Example of 3D fold evolution for R=100, σ=6. Lateral fold growths are calculated from horizontal extent of contour lines.

DEFINITIONS

Fold amplification (growth in z-direction)

... describes the (vertical) growth from a fold shape with low limb-dip angle to a shape with higher limb-dip angle.

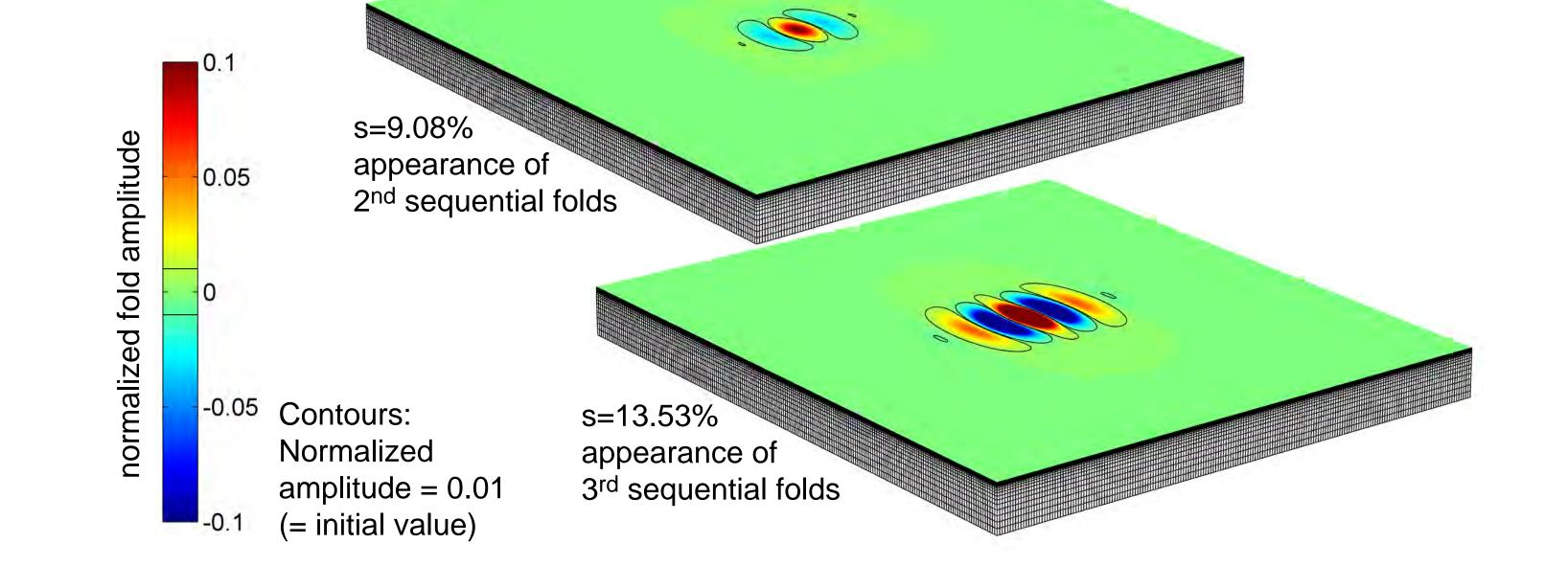
Fold elongation (growth in y-direction)

... is parallel to the fold axis and describes the growth from a dome-shaped (3D) structure to a more cylindrical fold (2D).

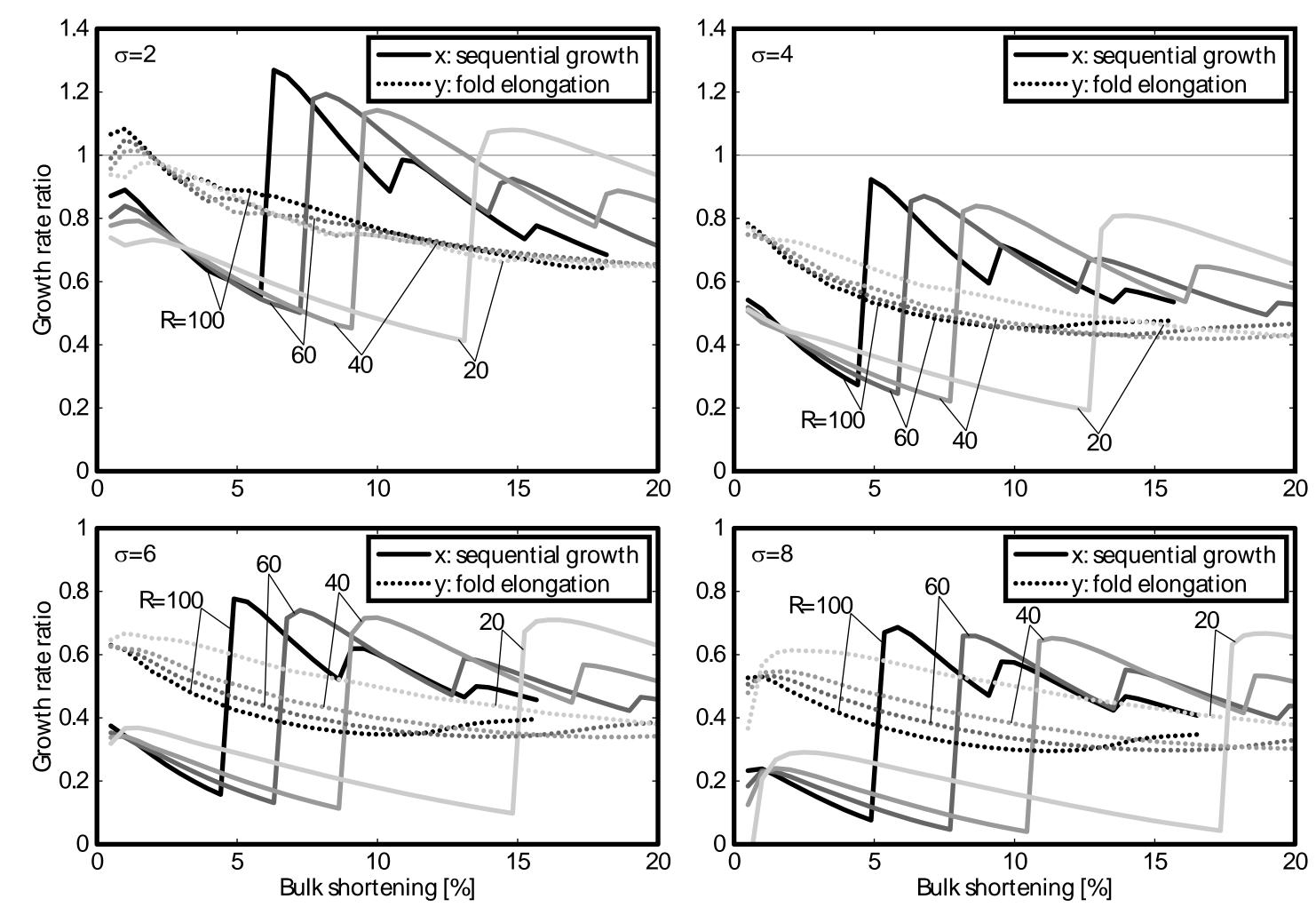
Sequential fold growth (growth in x-direction)

... is parallel to the shortening direction describing the growth of secondary (and further) folds adjacent to the initial isolated fold.

Fold elongation and sequential growth have both been referred to as



BOGROUTH RATES



lateral fold growth, which here serves as an umbrella term for both.

IND NUMERICAL RUNS

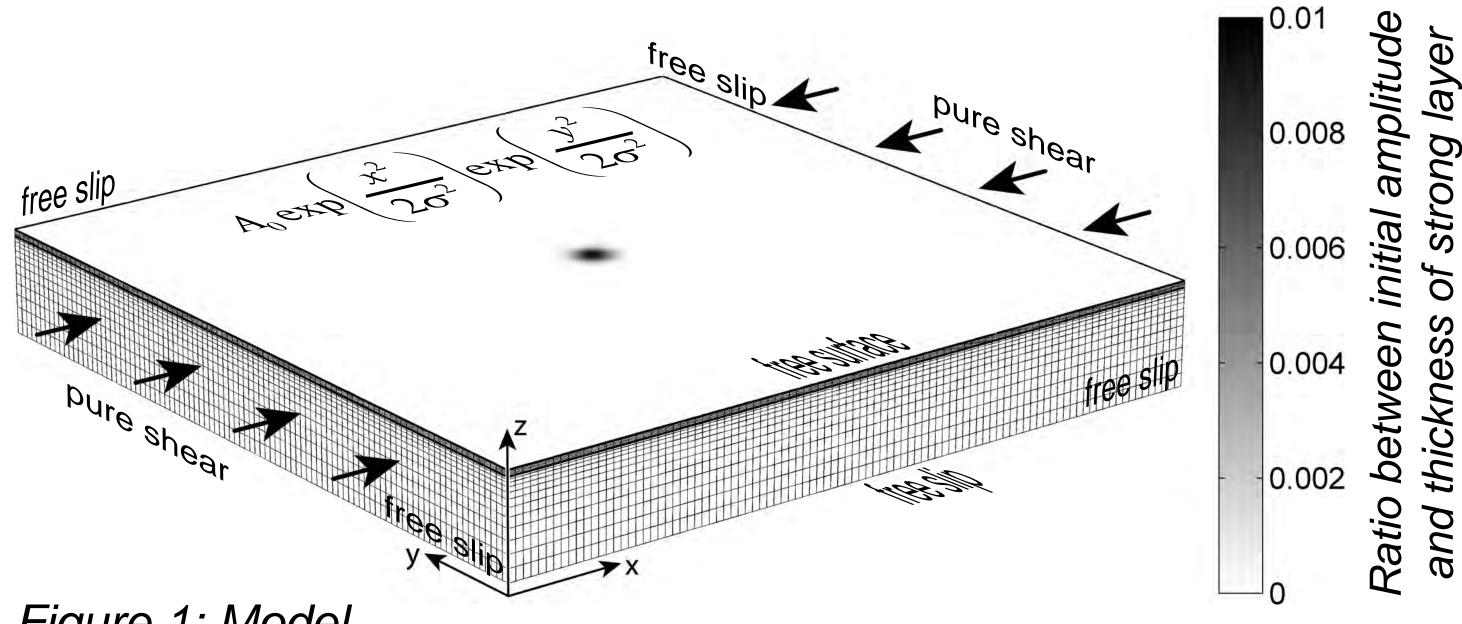
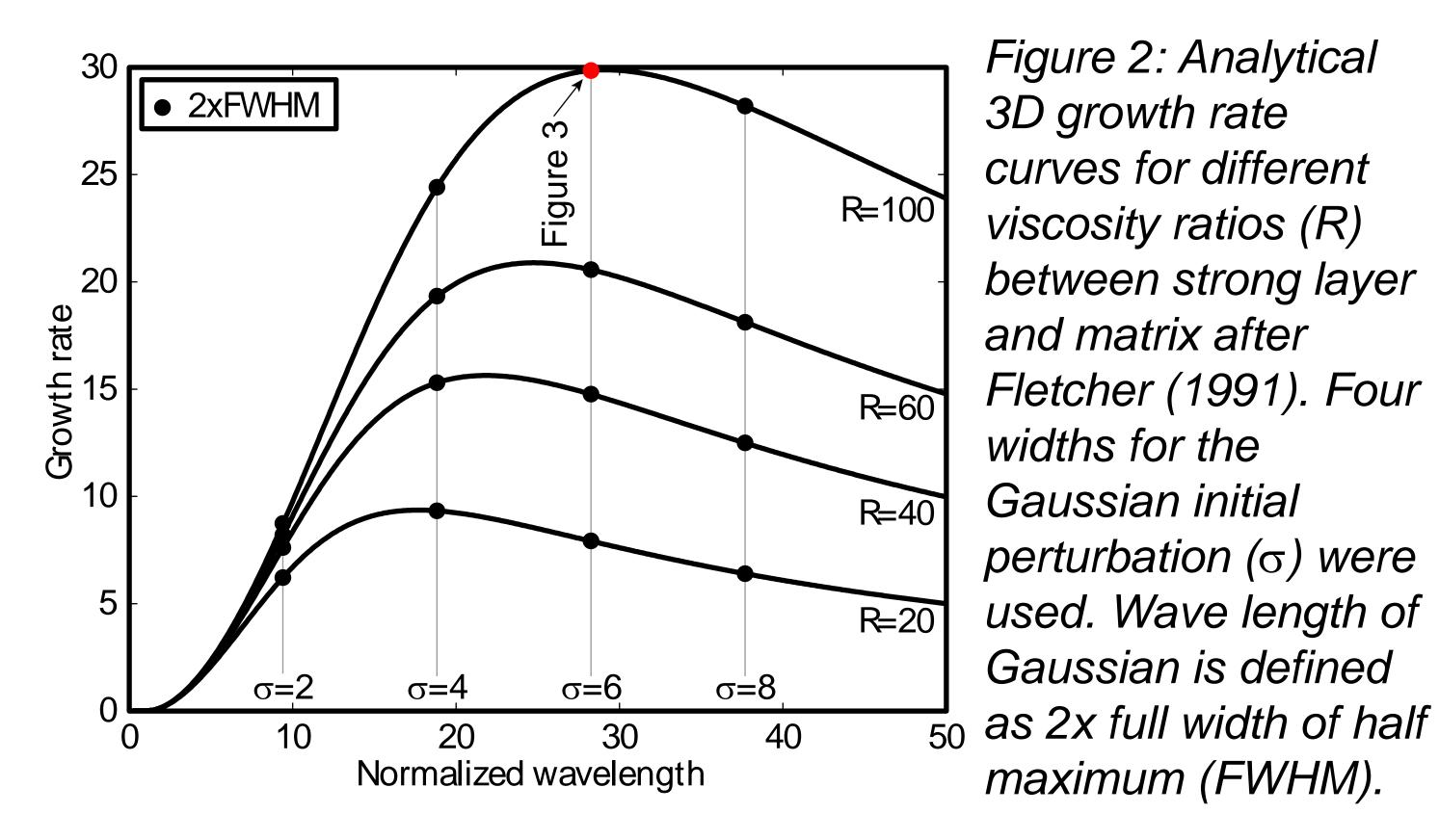


Figure 1: Model setup for finite-element simulations with Gaussian initial perturbation ($A_0=0.01H_{layer}$).

Figure 4: Fold growth rates in x- (solid) and y-direction (dotted) normalized by the fold growth rate in z-direction; negative: slower and positive: faster than fold growth in z-direction.



• Jumps in fold growth in x-direction (Fig. 4) occur when new



- sequential folds appear (Fig. 3).
- Until the first sequential folds appear, sequential fold growth is slower than fold elongation. After that, sequential growth is faster.
- Fold amplification is faster than the two lateral fold growths. Exceptions occur for exceptionally slow fold amplification (σ =2).
- Fold amplification rate decreases with shortening, but the two lateral fold growth rates decrease even faster.
- These results can help better interpret fold-and-thrust belts elongating along strike (and linking of individual folds) and advancing towards the foreland (e.g., Zagros Mountains, Bretis et al., 2011; Grasemann & Schmalholz, 2012).

Bretis B., Bartl N. & Grasemann B., 2011: Lateral fold growth and linkage in the Zagros fold and thrust belt (Kurdistan NE Iraq), Basin Research 23, 615-630

Fletcher R.C., 1991: Three-dimensional folding of an embedded viscous layer in pure shear, J. Struct. Geol. 13, 87-96 Grasemann B. & Schmalholz S.M., 2012: Lateral fold growth and fold linkage, Geology 40, 1039-1042

ACKNOWLEDGEMENTS

Neil Mancktelow, Stefan Schmalholz, and Naiara Fernandez for stimulating discussions. Doc Brown for promoting science. Marty McFly for one of the best guitar solos of all time.